VP-SeriesContura Illuminated Indicator

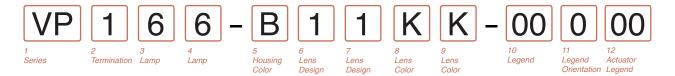
The Illuminated Indicator is offered with removable/replaceable lamps, Contura styling, and LED illumination. As a critical safety feature, it's illumination alerts the operator of essential system functions or malfunctions like: oil pressure, high temperature, transmission or other fluid levels, parking brake, or general system malfunction. Three different style housings (flush, raised panel, oval) assure seamless integration with Contura switches and into most any dashboard panel.















No lamp	0				
Neon	1 125VAC	2 250VAC			
Incandescent		5 6V	6 12V	7 18V	8 24V
LED*	Amber	Green	Red		
2VDC	L	F	R		
6VDC	M	G	S		
12VDC	N	Н	Т		
24VDC	Р	J	V		

5 HOU	SING COLOR		
	flush bracket	raised bracket13	oval bezel (Contura V)
Black	В	6	1
Gray	W	_	2
White	R	5	3
Red	G	-	4

6,7 SQUARE LENS DESIGN (same coding for both selections)4,5,6,11,12 no lens transparent diamond square 10 translucent square laser etched¹⁰ transparent oval translucent oval

Notes:

- To order housing with lenses only, specify H2 followed by fields 5-12. (flush bezel only)
- To order housing with lenses only, specify H3 followed by fields 5-12. (flush bezel only) Two piece lens not available with oval bezel. If only 1 lamp, specify 0 in selection 4 and 2 in selections 7 & 9. Lamp and lens #1 located over terminals 1A and 1B for flush & oval bezel. Lamp and lens #2 located over terminals 2A and 2B for flush & oval bezel.

- Available with 2 piece lens option only.

 Neon lamps not recommended with blue or green lenses.

 Green or blue lenses not recommended with neon lamps.

- Green or blue lenses not recommended with neon tamps.

 Available with one piece lens option only.

 Oval bezel available with oval lens only. Oval lens available with oval bezel only.

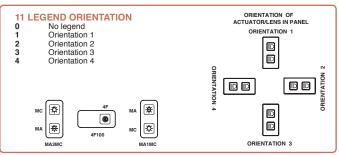
 Lamp & lens #1 located over terminals 7 & 8, 8, #2 located over 9 & 10 for raised bezel option.

 Both bracket and insert will be same color. For white bracket with black insert, specify 7.

 For black bracket with white insert, specify 8.

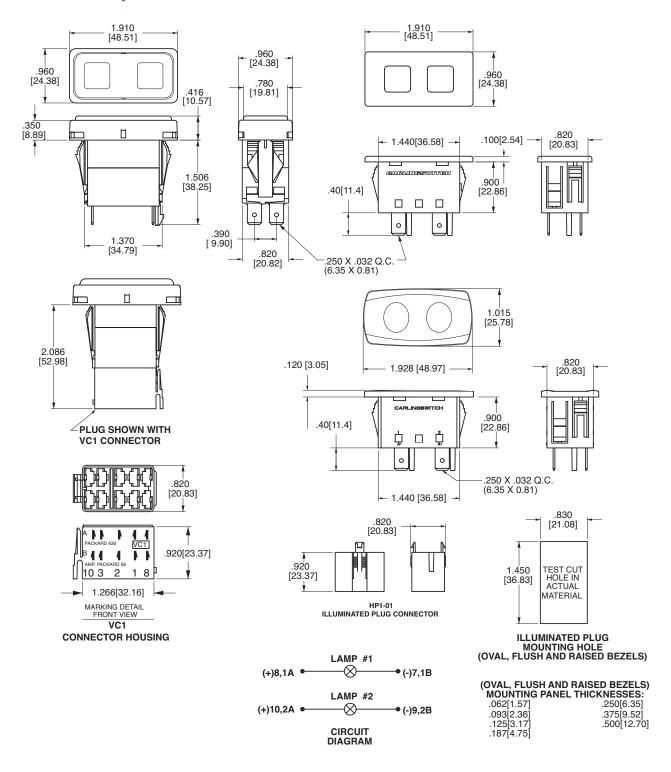
8, 9 LENS (same coding for both selections) ^{3,4,5,6,9} Z NO LENS								
CLEAR 4 5	WHITE 9 A	AMBER E F	GREEN K L	RED R S	BLUE W Y	LENS STYLE One piece Square/Oval ¹¹ Two piece Square*		
2	7	С	Н	N	U	(w/ clear top protective lens) Two piece Square* (w/ smoke top protective lens)		
1	6	В	G	М	Т	Two piece Square* (w/ white top protective lens) *		
All bottom lenses are molded of opaque material. Consult factory for other lens colors.								





12 LAMP #2 LENS OR BODY LEGEND⁵ No legend For legend options, visit us at carlingtech.com

Dimensional Specifications: in. [mm]



Notes: Oval and flush bezel styles use terminals 1A, 1B, 2A, 2B. Raised bezel style uses terminals 7, 8, 9, 10.

REV_SW_VP_0712