LD-Series Electronic Dimmer Control

The LD-Series represents a dynamic breakthrough in dashboard technology, with its programmable circuitry, superior design, and unparalleled performance that affords seamless integration into most any dash panel. A variety of options, along with superior performance, functionality, and aesthetics assure compliance with the most stringent customer requirements. Key features include: robust design package with all components encased in switch housing, eliminating wire chafing, providing cost-savings as well; minimized electrical connections; IP67 sealing which prevents PCB degradation and eliminates short circuit potential. Superior heat dissipation is achieved with a heat sink mass which is over 50% larger than competitive products. Fully programmable circuitry lets the designer decide illumination levels and detent positions. EMC eliminates electrical "noise" and provides interference-free radio signals. Ease of assembly is accommodated with polarized integral connectors and an industry standard mounting hole.







Carling Technologies®

Innovative Designs. Powerful Solutions.

Innovative Designs, Powerful Solutions.

Electrical

Contact Rating 4 amps. 14VDC

7 amps, 14VDC 10 amps. 14VDC 2 amps, 28VDC 3.5 amps, 28VDC 5 amps, 28VDC

Solid State Contacts

Terminals 250 (6.3mm) Quick Connect

terminations standard.

EMI/EMC Per SAE J 1113 & SAE J 1455

Reverse Polarity 24VDC for 5 minutes

Dielectric Strength A potential of 1000V @ 60Hz

was applied to each unit for one minute. The voltage was increased from 0 to 1000V at a rate of 500V per second and then reduced from 1000V to 0 at a rate of 500V per second. No noticeable signs of flashover, arcing or perforation were evident. All units operated properly

both before and after test.

Electrical Endurance 50,000 cycles minimum

Mechanical

100,000 cycles minimum Endurance Actuation Force 300 grams ± 50 grams

Physical Characteristics

Lighted

100,000 hours 1/2 life

Base

flammability rating

Actuator

filled **Bracket**

flammability rating

Connector **Function**

dimming

Operation Weight

LED - internally dimmed, rated

PBT Polyester with VO

Polycarbonate or Nylon 6/6 glass

PBT Polyester with VO

Nylon 6/6 toughened

Incremental or continuous

Momentary 52 grams

Environmental

Operating Temperature

Vibration

-40°C to +85°C

Resonance Search

Individual resonance searches were conducted with vibration applied along each of the three mutually perpendicular axes. 24-50 Hz 0.40

DA: 50-2000 ±10 G's peak

Random Vibration

The random vibration endurance test conditions were sequentially conducted in each of the three mutually perpendicular axes, 1hr/

axis. 9.36 Grms

Frequency (Hz) PSD (G2/Hz)

24 Hz 0.06 60 Hz 0.50 100 Hz 0.50 0.025 1000 Hz 2000 Hz 0.025 During this test, all units were

operated at a load current of 2A

with 12.5VDC.

Shock Per Mil-Std 202F. Method 213B. Test

> Condition K @ 30G's. Tested with connector. Test criteria - No loss of circuit during test, pre, & post test

contact resistance.

Salt Spray Per Mil-Std 202F, Method 101D, Test

Condition A, 96 Hrs.

Thermal Shock Per Mil-Std 202F, Method 107F, Test

Cond. A, -55°C to 85°C. Test criteria - pre & post test contact

resistance

Moisture Resistance Per Mil-Std 202F, Method 106E, Test

Criteria - pre and post test contact

resistance.

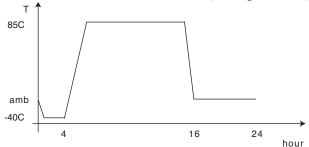
Dust Per Mil-Std 810C, Method 510.2 Air

velocity 300± 200 ft/min, test


duration 16 hr.

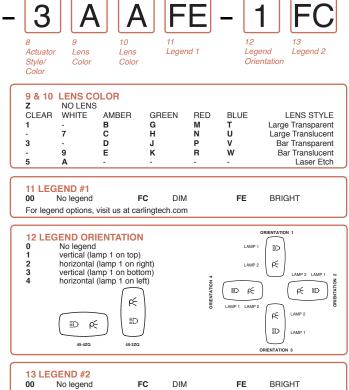
According to SAE J1455, Temperature Cycle

Sec. 4.1.3.1 (See Figure below)



*Manufacturer reserves the right to change product specification without prior notice

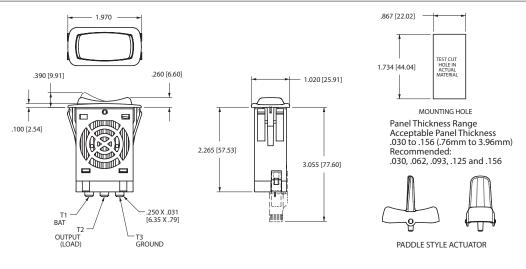


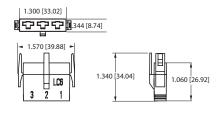




Custom colors are available. Consult factory.

For legend options, visit us at carlingtech.com





| Q.C. SELECTION GUIDE | | | |
|--|---------------------|-----------------|-----------------|
| COMPANY SERIES | PACKARD PART NO. | WIRE GAGE | |
| | | AWG | MM ² |
| PACKARD METRI-PACK 630 SERIES TIN PLATED BRASS | 12084590 | 12 | 3.0 |
| | 12052224 | 12 | 3.0 |
| | 12015870 | 16-14 | 2.0-1.0 |
| | 12015869 | 20-18 | 1.080 |
| | 12020035 | 22-18 (2 REQ'D) | .8050 (2 REQ'D) |
| | 12052222 | 20-22 | .5035 |

REV_SW_LD_012013